I have completed this level on a2bsafely.com. Now I need your help. Please read my Tracker page with me and talk to me about it. It will help me to remember what I have learned. Encourage me to learn about road safety.

Being seen



Make sure that you wear something bright so that traffic can see you.

Using an underpass



It is safer to use an underpass when there is no other way of crossing the road.

Using a bag



It makes sense to put things you are carrying into a pocket or bag leaving your hands free.

Traffic light crossing



If there is and island in the middle of the road you will have to press the button and wait for the green man twice.

Reversing cars



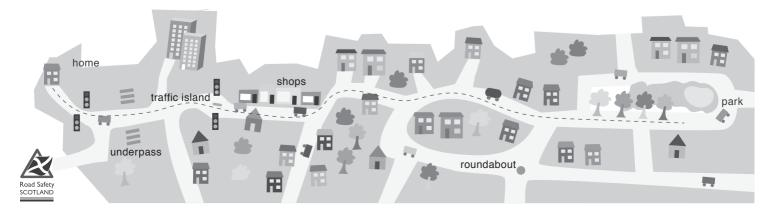
You might see the back of a car coming towards you. This means the car is reversing.

Front of cars



You can see the front of this car. You can also identify the back of a car.

Next steps



I have completed this level on a2bsafely.com. Now I need your help. Please read my Tracker Page with me and talk to me about it. It will help me to remember what I have learned. Encourage me to learn about road safety.

Pavements



The pavement may not always be clean and dry.

Stop, think, look, listen



Even when there are two of you wait for the green man, at a traffic light crossing.

Obstacles



If the pavement is slightly blocked make sure you do not go onto the road.

Judging distance



You can tell by looking and listening if a car is close to you or far away.

Judging speed



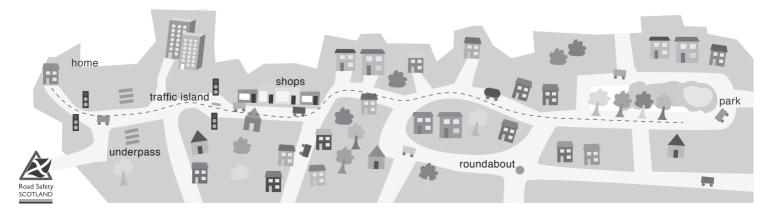
You can tell by looking and listening if a car is travelling slowly of fast.

Barriers



The barrier is there to protect you from the traffic. It is are forbidden to cross here

Next steps



I have completed this level on a2bsafely.com. Now I need your help. Please read my Tracker page with me and talk to me about it. It will help me to remember what I have learned. Encourage me to learn about road safety.

Traffic light crossing



When you reach the island in the middle of the road you will have to press the button again and wait for the green man.

Dropping a ball



Do not be tempted to play with a ball near a road. A car might swerve to avoid a ball and hit something.

Keep looking ahead



It is important to keep your head up in case you bump into someone or something.

Making judgements



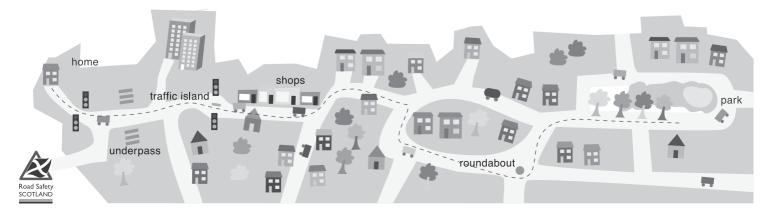
You can tell by looking and listening how fast a car is going and which direction it is heading in.

Crossing near a roundabout



Stop, think, look and listen.. This is a difficult place to cross. You must look all around you.

Next steps



I have completed this level on a2bsafely.com. Now I need your help. Please read my Tracker page with me and talk to me about it. It will help me to remember what I have learned. Encourage me to learn about road safety.

Listening to music



lpods and MP3 players are a distraction when you are on the road. Remove your headphones.

Making judgements



It is important to recognise if a vehicle is coming towards you. Even if it is reversing.

Red man



It is unsafe to cross at the red man even when other people do it.

Driveways



Always check that a driveway is safe to cross by looking in all directions.

Crossing at a hill



Your visibility is poor if you try to cross on the slope of a hill.

Crossing at the top of a hill



This is a safer place to cross. You have good visibility of traffic in all directions. Stop, think, look and listen.

Next steps

